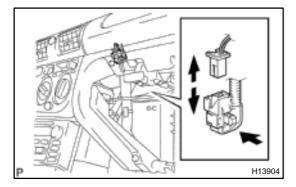
RS004-01

## **REMOVAL**

## NOTICE:

- If the wiring connector of the SRS is disconnected and the ignition switch is in ON position, DTCs will be recorded.
- Never use the airbag parts from another vehicle.
  When replacing parts, replace them with new parts.



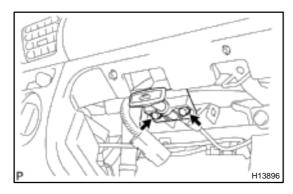
#### 1. DISCONNECT AIRBAG CONNECTOR

(a) Remove the glove compartment door.

#### **NOTICE:**


When handling the airbag connector, take care not to damage the airbag wire harness.

(b) Disconnect the airbag connector.



#### 2. REMOVE FRONT PASSENGER AIRBAG ASSEMBLY

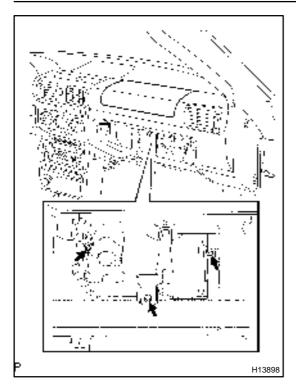
(a) Remove the 2 bolts and disconnect the hood release lever.



(b) Remove the 2 bolts and disconnect the passenger airbag manual on–off switch.

2000 MR2 (RM760U)

Author: Date: 1066



(c) Remove the bolt, 2 nuts and front passenger airbag assembly.

# **CAUTION:**

- Do not store the front passenger airbag assembly with the airbag deployment side facing downward.
- Never disassemble the front passenger airbag assembly.

### NOTICE:

When removing the front passenger airbag assembly, take care not to damage the wire harness.

2000 MR2 (RM760U)

Author: Date: 1067